

Lead by example in the all-new, all-awesome Kia Sportage.

People can't help but watch and want to learn from you, as you and your family cruise in the all-new, 5th generation Kia Sportage.

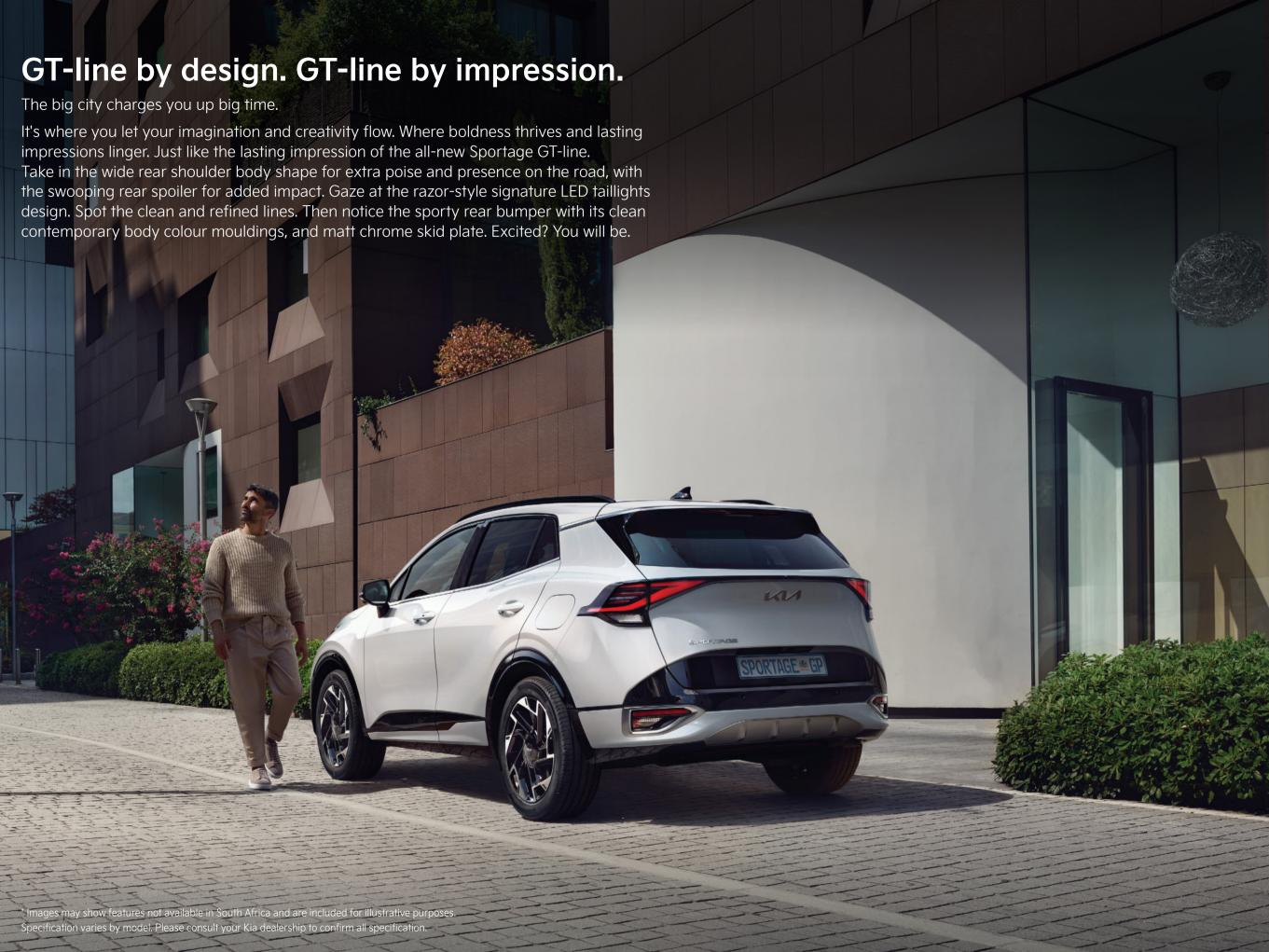
From when it was first introduced, and through the years, the Kia Sportage has always been a pioneering vehicle, which is why it has always appealed to pioneers. Whether it be with its progressive designs, state-of-the-art technological features or world-beating driver experience and safety, the Sportage always leads.

The all-new, 5th generation Sportage does not break tradition and continues to be a leader on all the important aspects and some that most vehicle manufacturers would not even think to pay attention to, which is why it is Mid-size SUV South African Car of the Year 2023, a Car Magazine 2024 Awards winner, and a finalist in the Cars.co.za Consumer awards.

Leading is in the Sportage's DNA - just as it's in the DNA of Sportage drivers.









Connected technology to stay ahead.

At Kia we know connections count. Not just your connection to people. Connection to experiences. Connection to your ideas, and favourite places or destinations. Connections that inform and entertain you. Connections that keep you up to date and safe. That's why inside the all-new Kia Sportage, you'll find the very latest in seamless and effortless technology, to keep you constantly connected with everything and everyone around you when you're on the move.

Panoramic dual 12.3" curved display.


At the heart of the all-new Sportage cockpit sits a dual display touchscreen which is the focal point for all vour driving, information, connection and entertainment needs.

* Only available on GT-line models.

Ambient mood light.

When creating the interior of the all-new Kia Sportage, we wanted to create a space that felt like home. That's why we've added a special ambient mood lighting system that you can customise to suit your mood when driving. Not only can you choose from a range of colours to suit your journey, but you can choose to automatically change the colour when you change drive modes, too.

* Only available on the GT-line S.





Rear USB fast-charge ports.

Keep your rear passengers happy with a Type-C USB fast-charge port which is cleverly mounted on the rear panel of the driver and front passenger seat. Perfect for work, play or simply charging.



Wireless smartphone charger.

When you're on the move and want to keep connected, keeping your phone fully charged should be the last thing you need to worry about. The Kia Sportage comes with a smartphone wireless charging bay offering high-speed 15 W wireless charging. Just place your smartphone with Qi technology on the convenient wireless phone charger and you are always ready.

* Not available on the LX models.



Multimode control display.

Control at your fingertips. An innovative way to make the interior less cluttered and more intuitive. Easily switch between infotainment and climate control with a simple touch.







Creating a clear and distinct difference in driving vision technology. When using the LED headlamps on high beam, if the intelligent front lighting system detects another car driving in either the same direction as you or the opposite direction to you, it will automatically switch the LEDs to low beam to prevent dazzling the other driver. Then when the road is clear it will automatically switch back again.

* Only available on the GT-line S.



Rotary gear shift dial.

Located centrally and within easy reach, the rotary dial operates using shift-by-wire technology, enabling effortless gear shifting. Just as importantly from a safety perspective, it will automatically shift to the parking gear P if the driver forgets to do so.

* Only available on the GT-line S.





Equipped with the latest thin-film transistor liquid-crystal display for incredibly precise and clear graphics. Depending on the powertrain being used, the all-new Sportage offers a range of drive modes ranging from Eco to Sport modes. Once chosen, the different drive mode is displayed on the driver instrument panel.

* Only available on GT-line models.





Blind-Spot Collision Warning.

The Blind-Spot Collision Warning system uses a front camera and rear radar sensor to monitor your blind spots and warn you of oncoming cars with a symbol in the side-view mirror.



Care Follow Assist and Smart Cruise Control.

Care Follow Assist and Smart Cruise Control is designed for effortless driving on motorways.

It automatically maintains the Sportage distance to another vehicle in front as well as keeping it centred in its current lane on the highway. At the same time, it controls steering, acceleration and deceleration whilst you are in-lane.

* Only available on the GT-line S.





Forward Collision-Avoidance Assist. (FCA)

Evaluating both camera and radar data from your vehicle, the FCA system analyses information about other cars, pedestrians or cyclists crossing the road to avoid a potential collision with them.

* Standard across all models.

FCA also functions to prevent collisions with vehicles when making a left turn at an intersection. If it detects a potential collision, a warning signal appears on your instrument cluster and maximum braking power is applied.

* FCA, with junction turning is only available on the GT-line S.

Luxury from within.

For comfort as individual as you are, the all-new Sportage range offers the ultimate in seat materials, textures, stitching and colours. From cloth and artificial leather to premium suede and artificial leather. Or the ultimate luxury of all-leather. And when you choose the Sportage GT-line, you really can make your mark with stand-out design including GT-line emblem embossing.





LX Black cloth

The standard LX grade features black fabric seat and bolster upholstery with black stitching.
Comes with grey roof lining.



EX Combination cloth and artificial leather

The black cloth and artificial leather trim seats feature black stitching for added looks. Comes with soft touch upper trims on the doors, artificial leather door armrest trim, optionally artificial leather door centre panels and grey roof lining.

^{*} Images may show features not available in South Africa and are included for illustrative purposes. Specification varies by model. Please consult your Kia dealership to confirm all specification.



Colour for character with style.

Dynamic or distinctive. Sporty or subtle. Loud or luxurious. With so many colours on offer, the choice is yours to enjoy.



^{*} Images may show features not available in South Africa and are included for illustrative purposes. Specification varies by model. Please consult your Kia dealership to confirm all specification.



Set the pace in your way.

Every Sportage is designed down to the last detail, and that includes sleek, sporty and truly impressive wheels. The all-new Sportage leads the way with alloy wheel designs.







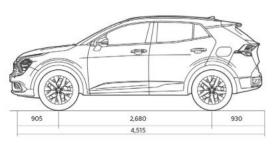
18" (Sportage EX and Sportage GT-line)

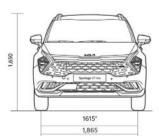


19" (Sportage GT-line Plus and GT-line S)

^{*} Images may show features not available in South Africa and are included for illustrative purposes. Specification varies by model. Please consult your Kia dealership to confirm all specification.

STANDARD SPECIFICATIONS										
SPORTAGE	1.6D CRDI LX	1.6D CRDI EX	1.6 T-GDI GT-Line	1.6 T-GDI GT-Line Plus	1.6D CRDI	1.6D T-GDI GT-line S				
DRIVE TYPE TRANSMISSION	2WD 7-Speed DCT									
DIMENSIONS										
Overall Dimensions (length x width x height) (mm)	4515 x 1865 x 1650									
Wheelbase (mm) Overhang (front/rear) (mm)	2680 905 / 930									
Minimum Ground clearance (mm)			903							
TECHNICAL SPECIFICATIONS										
Engine Type	1.6 Diesel	1.6 Diesel	1.6 Turbo	1.6 Turbo	1.6 Diesel	1.6 Turbo				
Displacement (cc)	1582	1582	1598	1598	1582	1 598				
Valve system	16 VALVE HLA	16 VALVE HLA	Intake and Exhaust CVVT 16V Swing Arms with Hydraulic Lash Adjuster	Intake and Exhaust CVVT 16V Swing Arms with Hydraulic Lash Adjuster	16 VALVE HLA	Intake and Exhaust CVVT 16V Swing Arms with Hydraulic Lash Adjuster				
Maximum Power (kW/ r/min)	100kW / 4000 rpm	100kW / 4000 rpm	132kW / 5500 rpm	132kW / 5500 rpm	100kW / 4000 rpm	132kW / 5500 rpm				
Maximum Torque (Nm/r/min)	320Nm / 2000~2250 rpm	320Nm / 2000~2250 rpm	265Nm / 1500~4500 rpm	265Nm / 1500~4500 rpm	320Nm / 2000~2250 rpm	265Nm / 1500~4500 rpm				
Compression ratio	15.9	15.9	10.5	10.5	15.9	10.5				
Bore x stroke (mm)	77 x 85.8	77 x 85.8	75.6 x 89	75.6 x 89	77 x 85.8	75.6 x 89				
Fuel Injection System	Commom rail direct injection CRDI	Commom rail direct injection CRDI	Gasoline direct injection (GDI)	Gasoline direct injection (GDI)	Commom rail direct injection CRDI	Gasoline direct injection (GDI)				
Fuel Type	Diesel	Diesel	Petrol	Petrol	Diesel	Petrol				
PERFORMANCE										
Acceleration (0-100km/h)	11.4	11.4	8.8	8.8	11.4	8.8				
Maximum Speed (km/h)	180	180	201	201	180	201				
CO2 emissions (g/km) - Combined Cycle (MT/AT)	129	129	149	149	129	149				
CAPACITIES Code Mainte (approximate) 2MD (AMD)	1493	1493	1497	1497	1403	1497				
Curb Weight (max kg) 2WD/AWD Gross Vehicle Mass (GVM) (kg) 2WD/AWD	2090	2090	2115	2115	1493 2090	2115				
Tow mass (kg) - Braked / Unbraked	2090 2090 2115 2090 2115 1650/750									
Fuel Tank Capacity (I)			5							
Cargo space (ℓ) (VDA 1st/3rd row)	571/1760	571/1760	591/1780	591/1780	571/1760	591/1780				
Cargo Opening (mm)			1091	/ 744						
Lift-over Height (mm)			72	27						
STEERING										
Type Steering operation: VGR(variable gear ratio rack)			Motor-driven p							
Minimum Turning Radius (m)				± 0.2						
BRAKES			3.10	_ 0.2						
Front brakes			Ventilated d	isc (325mm)						
Rear brakes			Solid disc	(300mm)						
SUSPENSION										
Front				n strut type						
Rear SAFETY, SECURITY & DRIVER ASSISTANCE SYSTEMS			Multi lii	пк туре						
Anti-lock braking system (ABS)				×						
Electric stability control (ESC)	X X									
Downhill brake control (DBC)	X									
Hill-start assist control (HAC)	X									
Trailer stability assist (TSA)	Х									
Number of airbags	6									
Airbag location Central locking with alarm and immobiliser	Driver, passenger, side and curtain X									
Seat belt height adjustment	X									
Data dot	X									
Electronic brake-force distribution (EBD)	X									
Electric parking brake with auto hold function (EPB)	X									
Isofix (child anchors)				X						
Child lock - manual Rheostat				× ×						
Smart entry with push button start				X X						
WHEELS & TYRES										
Wheels	17"	18"	18"	19"	19"	19"				
Tyres	215/65 R17 103V	235/55 R18 104V	235/55 R18 104V	235/50 R19 103V	235/50 R19 103V	235/50 R19 103V				
Spare wheel - Full Size Alloy)	X						
WARRANTY & SERVICE PLAN										
Warranty Son is a Plan			5-year / Unlim							
Service Plan Roadside Assistance				0 for all models						
	5-year / Unlimited Kilometre									









STANDARD SPECIFICATIONS						
FEATURES	1.6D CRDI LX	1.6D CRDI EX	1.6 T-GDI GT-Line	1.6 T-GDI GT-Line Plus	1.6D CRDI	1.6D T-GDI GT-line S
Start-stop technology	X	X	-	-	X	- O1-III1e 3
Shock absorber front and rear - advanced valve	X	X	X	Х	×	X
Parking assist sensors	Rear	Front and Rear	Front and Rear	Front and Rear	Front and Rear	Front and Rear
Steering adjustment - tilt and telescopic	X	X	Х	Х	Х	X
Motor driven power steering	X	X	Х	Х	X	Х
Front and rear disc brakes	X	X	X	Х	X	X
Mud guards	X	X	X	Х	X	X
LED head lamps	X	X	Х	Х	Х	Х
Automatic light control	Х	X	Х	Х	Х	Х
LED daytime running lights	X	X	X	X	X	X
Rear spoiler with high mounted stop light (LED)	X	X	X	X	X	X
Front fog lamps (LED) Rear fog lamp	X	X X	X X	X X	X X	X
Side repeater lamp - outside mirror	×	×	×	X	×	×
Rear combination lamp - LED + bulb	×	-	-	-	-	-
Rear combination lamp - LED	-	X	Х	Х	X	X
Rain sensing wipers	X	X	X	Х	X	X
Electric mirror adjustment	X	X	X	Х	X	X
Electric folding mirror	Х	Х	Х	Х	Х	Х
Back lite glass - heated with timer	Х	Х	Х	Х	Х	Х
Roof rack	Х	Х	Х	Х	Х	X
Outside handle - body color	X	X	Х	Х	X	X
Door garnish - silver paint	Х	Х	Х	Х	Х	Х
Beltline - satin finish	Х	Х	Х	Х	Х	X
Skid plate - silver paint	X	Х	Х	Х	Х	X
Driver seat height adjustment	X	Х	Х	Х	Х	Х
Lumbar support - driver (2 Way Electric)	X	X	X	X	X	X
2nd row rear seat split : 40:20:40	X	X	X	X	X	X
Cup holder at center armrest	X	X	X	X	X	X
Seat back pocket - driver and passenger Overhead console lamp	X	X	X	X X	X	X
2nd row roomlamp	×	X	X	X	×	×
Luggage lamp	X	X	X	X	X	×
Electric window control	X	X	X	X	X	×
Artificial leather steering and gear knob	X	X	X	X	X	×
Illuminated sunvisor with vanity mirror - driver and passenger	X	X	X	X	X	×
Luggage screen	X	X	Х	Х	X	X
Speakers	6	6	6	6	6	6
Front USB port	Х	Х	Х	Х	Х	Х
Remote steering controls	X	X	Х	Х	Х	X
Bluetooth connectivity w/voice recognition	X	X	Х	Х	X	X
12.3 " AV infotainment system	X	X	Х	Х	Х	Х
Digital 12" TFT intergrated LCD cluster display	-	-	Х	Х	Х	X
Apple carplay and android auto	X	X	Х	Х	Х	X
Digital 4" TFT intergrated LCD cluster	Х	Х	-	-	-	-
Electrochromatic mirror	Х	X	Х	Х	Х	Х
Cruise control	X	X	X	X	X	X
Drive mode select	×	X	X	X X	X X	X
Blind spot collision warning		X	X		X	X
Rear view camera USB charger for rear occupants	X 2	X 2	X 2	X 2	2 2	2 2
Automatic temperature control (dual)	X	X	X	X	X	X
Rear ventilation duct	X	X	×	X	X	×
Auto window defogger	X	X	X	X	X	×
Seat material	Cloth	Cloth/Artificial Leather	Artificial Leather/Suede	Artificial Leather/Suede	Artificial Leather/Suede	Artificial Leather/Suede
Rear privacy glass	-	Х	Х	Х	X	X
Remote folding rear seats	-	Х	Х	Х	Х	Х
Electric front seats	-	X	X	Х	X	Х
Driver memory seat	-	X	X	Х	X	Х
Front and rear heated seats	-	X	X	Х	X	Х
Heated steering wheel	-	X	Х	Х	Х	Х
Wireless charger	-	X	Х	Х	X	X
Glossy black grille	-	X	X	X	X	X
Artificial leather covered armrest and centre trim	-	X	X	X	X	X
Front collision avoidance assist - Car/Ped/Cyc	X	X	X	X	X	X
	V	X	X	Х	X	X
Lane follow assist	X	V		V		. ^
Lane follow assist Lane keeping assist	X	X	X	X	X	Y
Lane follow assist Lane keeping assist Paddle gear shift			Х	Х	Х	X X
Lane follow assist Lane keeping assist Paddle gear shift Alloy pedals	X		X X	X X	X X	X
Lane follow assist Lane keeping assist Paddle gear shift Alloy pedals Power tallgate	X - -	- - -	X X X	X X X	X X X	X X
Lane follow assist Lane keeping assist Paddle gear shift Alloy pedals	- -	-	X X	X X	X X	X
Lane follow assist Lane keeping assist Paddle gear shift Alloy pedals Power tailgate Deluxe scuff plates Panoramic sunroof	- - -		X X X	X X X	X X X	X X X
Lane follow assist Lane keeping assist Paddle gear shift Alloy pedals Power tallgate Deluxe scuff plates			x x x x	X X X X	X X X X	X X X
Lane follow assist Lane keeping assist Paddle gear shift Alloy pedals Power tailgate Deluxe scuff plates Panoramic sunroof LED room/luggage and personal lamps	×	-	X X X -	X X X X	X X X X	X X X X
Lane follow assist Lane keeping assist Paddle gear shift Alloy pedals Power tailgate Deluxe scuff plates Panoramic sunroof LED room/luggage and personal lamps E-Shift by wire	X		X X X X -	x x x x x x	x x x x x	X X X X
Lane follow assist Lane keeping assist Paddle gear shift Alloy pedals Power tailgate Deluxe scuff plates Panoramic sunroof LED room/luggage and personal lamps E-Shift by wire Dual LED lamps (high and low projection) with adaptive driving beam	X		X X X X -	x x x x x x	X X X X X X	x x x x x x x x x x x x x x x x x x x
Lane follow assist Lane keeping assist Paddle gear shift Alloy pedals Power tailgate Deluxe scuff plates Panoramic sunroof LED room/luggage and personal lamps E-Shift by wire Dual LED lamps (high and low projection) with adaptive driving beam Passenger walk in device	X		X X X 	x x x x x x x	X X X X X X	x x x x x x x x x x x x x x x x x x x
Lane follow assist Lane keeping assist Paddle gear shift Alloy pedals Power tailgate Deluxe scuff plates Panoramic sunroof LED room/luggage and personal lamps E-Shift by wire Dual LED lamps (high and low projection) with adaptive driving beam Passenger walk in device Ventilated front seats	X		X X X X 	x x x x x x - -	X X X X X 	x x x x x x x x